

TEL: 09 579-8895 FAX: 09 579-2933

EMAIL: sales@nzfiredoors.co.nz

NZ Fire Doors Ltd, 89 Gavin Street, Ellerslie, PO Box 12709, Penrose 1642, Auckland, New Zealand. www.nzfiredoors.co.nz

Data sheet



I-30-H: Interior 30 minute FRR hung door, single or pair

Our most popular 30 minute FRR interior fire, smoke and acoustic door set, the I-30-H is available in singles or pairs. The door leaf is a solid composite timber core faced with an integral MDF layer (S-CORE). The standard door set is supplied sealer coated on both faces, as well as top and bottom, or you can specify a facing and/or kickplate.

- Leaf sizes up to 2030 high x 1200 wide or 2700 high x 900 wide per leaf
- Thickness 45mm
- Weight 19.8 kg/m2
- Acoustic singles and doubles up to STC 33

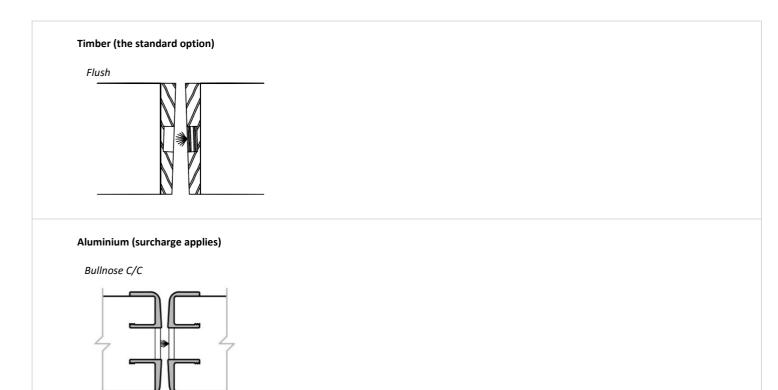
- Leaf sizes up to 2350 high x 1200 wide or 2700 high x 1200 wide per leaf
- Thickness 55 mm
- Weight 28.2 kg /m2
- Acoustic singles and doubles up to STC 34

FACING OPTIONS

- Paint quality factory sealed
- Timber veneer full height
- High pressure laminate full height
- Vinyl to 1000 mm
- 1 mm stainless steel kickplate to 1000 mm both sides

LEAF EDGE DETAILS

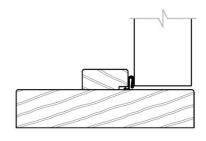
- 7 mm pine clashing to hinge edge/s
- 7 mm pine clashing to leading edge (Flush pairs & Singles)
- Bullnose (Ali)



JAMB TYPES AND PROFILES

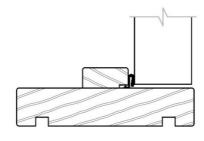
30 - 32 mm PQ timber (types 1, 2 & 3), width 81 - 350 mm, with (30×12) planted stops, full width available at extra cost (other timber options available by request) or 1.6 mm electrogalv steel (types 5, 6, 7, paint quality or powdercoat options available





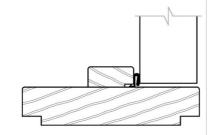
Timber flat for architrave

T2 - Timber



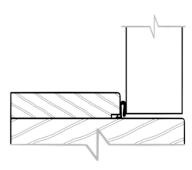
Grooved for wall lining to suit (12 mm reveals)

T3 - Timber



Rebated for wall lining to suit (non-standard surcharge may apply)

Timber – Full Width planted stop



Available for all timber profiles (non- standard surcharge applies)

T2 - Timber

T3 - Timber

The minimum requirement is for a fire door to be self-closing and self-latching. Hardware must be selected from NZ Fire Doors' Approved Hardware list from the column '30 min'. Fitting any hardware that inhibits self-closing or self-latching is not approved by NZS 4520

IMPORTANT: Fitting untested or inappropriate hardware may affect the performance of the door and will void the warranty.